

# Moving-iron measuring instruments

for alternating current and alternating voltage

Type:

EQX 48 / EQX 72 / EQX 96



### **Application**

**Moving-iron measuring instruments** are mainly used in heavy-current installation for the measurement of alternating currents and alternating voltages (direct measurement or via current or voltage transformer). Moving-iron measuring instruments also indicate the rms value in case of non-sinusoidal quantities within a frequency range of 50 - 60 Hz. With direct current and direct voltage, additional indication errors of approx. 1 % may occur due to magnetization errors inside the iron. As compared to moving-coil measuring instruments, the energy consumption is relatively high ranging between 0.6 VA and 2 VA.

### Advantages of the X-series

- Robust plastic housing made of polycarbonate, self-extinguishing acc. to UL 94-V0
- Easily exchangeable scale
- · Front frame and front glas easily to exchange
- · Low glare front glas (clear glas optionally)
- Screw connections with clamps
- · Simple mounting and fastening with lock clips
- Screw fastening with screw clamps form B, DIN 43 835 possible
- · Overall terminal cover included
- · Protection class IP 52 on the fron, IP 54 possible with accessories

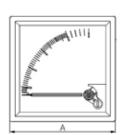
#### Accessories

Cover frame for degree of protection IP 65 acc. to TIN EN 60 529 for sizes 48/72/96 available.

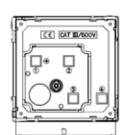


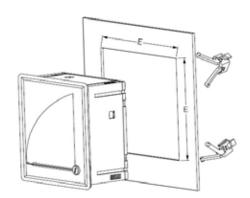
#### **Dimensions**

for square measuring instruments









Types	Size	"A" mm	"B" mm	"C" mm	"D" mm	"E" mm
EQX	48	48	71	5,5	44,2	45,0
EQX	72	72	76	5,5	67,0	68,5
EQX	96	96	76	5,5	90,5	92,0

#### **MÜLLER + ZIEGLER GmbH**

Industriestraße 23 91710 Gunzenhausen, Germany Tel.: +49 9831 5004-0

Mo - Do 7 - 12 / 13 - 16 H and Fr 7 - 12 H

Fax: +49 9831 5004-20 info@mueller-ziegler.de www.mueller-ziegler.de A member company of: **LÜBERG Technologieholding GmbH** Marienstr. 20, 90402 Nürnberg

www. lueberg-technologie.de





## Technical data

Front frame	Dimensions acc. to DIN 43 718. The front frames are delivered als light frames in black colour for all types.
Scale, pointer	Execution acc. to DIN 43 802. The graduation is carried out as coarse graduation, the pointers as knife bar pointers.
Front glass	low glare glass
Zero point correction	All types have a zero point correction.
Connection	Screw connection with clambs
Accuracy	Acc. to DIN EN 60 051. It is defined under reference conditions, based on the measuring range end value. If the zero point is offset, the sum of the two full-scale values applies. In the case of power factor measuring devices and resistance measuring devices (scale curve strongly non-linear), the measurement error is related to the scale length.
Reference conditions	Temperature $20^{\circ}\text{C} \pm 2\text{K}$ , nominal position of use $\pm 1^{\circ}$
Influencing variables	Usage position normal vertical $\pm$ 5°, if the usage position deviates, the angle from the horizontal must be indicated. Influence of temperature, unless otherwise stated, the additional error is $\leq$ 1.5% at 20° C $\pm$ 10 K ambient temperature. Ferromagnetic switchboards have no influence on the measurement accuracy.
Operating temperatur	All types work in a temperature range from $-25^{\circ}$ C to $+55^{\circ}$ C (if not otherwise specified, trouble-free).
Relative humidity	75% annual mean, no condensation
Installation location	Interior, max. height of 2000 m above sea level
IP code	IP 52 on front side, IP 20 at terminals with terminal cover
	acc. to DIN EN 60529
Test voltage	5,3 kV AC for 1 min at 50 Hz acc. to IEC 61010-1
Vibrating resistance	1,5 g at 50 Hz
Impact resistance	15 g for 11 ms
EMC	EMC acc. to DIN EN 61 326



# Measuring ranges

Square cut-out 45-65 Hz EQX 48 class 2,5 EQX 72 / 96 class 1,5 Ammeter with 2-fold overload scale			
Туре	EQX 48	EQX 72	EQX 96
Front frame	48 x 48 mm	72 x 72 mm	96 x 96 mm
Cut-out	45 x 45 mm	68 x 68 mm	92 x 92 mm
Scale length	42 mm	62 mm	90 mm
Weight	0,1 kg	0,2 kg	0,25 kg

Alternating current						
Measuring range from to (detailed values see catalogue)						
mA	100 - 800	Χ	X	Х		
Α	1 - 25	Х	Х	Х		
	40 - 60		Х	X		
use with current	/1 A	X	X	Χ		
transformer (CT)	/5 A	X	Х	X		
use with CT	/1 A	Х	X	Χ		
5-fold overlaod	/5 A	X	X	X		
use with CT	/1 A	Х	Х	Х		
6-fold overlaod	/5 A	X	Х	X		
Alternating voltage						
V	30 - 500	Х	Х	Χ		
	600		X	X		
use with voltage	/100 V	Х	Х	Х		
transformer	/110 V	X	Х	X		

