SIEMENS

Product data sheet 3RT1025-1BB40



CONTACTOR, AC-3 7.5 KW/400 V, DC 24 V, 3-POLE, SIZE S0, SCREW CONNECTION

General technical data:		
product brand name		SIRIUS
Size of the contactor		S0
Protection class IP / on the front		IP20
Degree of pollution		3
Installation altitude / at a height over sea level / maximum	m	2,000
Ambient temperature / during operating	°C	-25 +60
Mechanical operating cycles as operating time		
of the contactor / typical		10,000,000
of the contactor with added auxiliary switch block / typical		10,000,000
 of the contactor with added electronics-compatible auxiliary switch block / typical 		5,000,000

Main circuit:		
Number of NC contacts / for main contacts		0
Number of NO contacts / for main contacts		3
Operating current		
• at AC-1 / at 400 V		
• at 40 °C ambient temperature / rated value	Α	40
• at 60 °C ambient temperature / rated value	Α	35
• at AC-3 / at 400 V / rated value	Α	17

• at AC-4 / at 400 V / rated value	Α	15.5
• with 1 current path / at DC-1		
• at 24 V / rated value	Α	35
• at 110 V / rated value	Α	4.5
• with 2 current paths in series / at DC-1		
• at 24 V / rated value	Α	35
• at 110 V / rated value	Α	35
• with 3 current paths in series / at DC-1		
• at 24 V / rated value	Α	35
• at 110 V / rated value	Α	35
• with 1 current path / at DC-3 / at DC-5		
• at 24 V / rated value	Α	20
• at 110 V / rated value	Α	2.5
• with 2 current paths in series / at DC-3 / at DC-5		
• at 24 V / rated value	Α	35
• at 110 V / rated value	Α	15
• with 3 current paths in series / at DC-3 / at DC-5		
• at 24 V / rated value	Α	35
• at 110 V / rated value	Α	35
Service power		
• at AC-2 / at 400 V / rated value	kW	7.5
• at AC-3 / at 400 V / rated value	kW	7.5
• at AC-4 / at 400 V / rated value	W	7,500
Control circuit:		
Type of voltage / of the controlled supply voltage		DC
Operating range factor control supply voltage rated value / of the magnet coil		
• for DC		0.8 1.1
Pull-in power / of the solenoid / for DC	W	5.4
Holding power / of the solenoid / for DC	W	5.4
Auxiliary circuit:		
Contact reliability / of the auxiliary contacts		1 faulty switching per 100 million (17 V, 1 mA)
Number of NC contacts / for auxiliary contacts / instantaneous switching		0
Number of NO contacts / for auxiliary contacts / instantaneous switching		0
Short-circuit:		
Design of the fuse link		

 \bullet for short-circuit protection of the auxiliary switch / required

fuse gL/gG: 10 A

for short-circuit protection of the main circuit	
 with type of assignment 1 / required 	fuse gL/gG: 63 A
• at type of coordination 2 / required	fuse gL/gG: 25 A

	screw and snap-on mounting onto 35 mm standard mounting rail according to DIN EN 50022
	Yes
mm	45
mm	85
mm	101
mm	6
	mm

Connection type:	
Design of the electrical connection	
• for main current circuit	screw-type terminals
 for auxiliary and control current circuit 	screw-type terminals
Type of the connectable conductor cross-section	
• for main contacts	
• solid	2x (1 2.5 mm²), 2x (2.5 6 mm²), max. 2x 10 mm²
• finely stranded	
 with conductor end processing 	2x (1 2.5 mm²), 2x (2.5 6 mm²)
• for AWG conductors / for main contacts	2x (20 16), 2x (18 14), 1x 12
for auxiliary contacts	
• solid	2x (0.5 1.5 mm²), 2x (0.75 2.5 mm²), max. 2x (0.75 4 mm²)
• finely stranded	
 with conductor end processing 	2x (0.5 1.5 mm²), 2x (0.75 2.5 mm²)
• for AWG conductors / for auxiliary contacts	2x (20 16), 2x (18 14), 1x 12

Certificates/approvals:

General Product Approval

Functional Safety / Safety of Machinery







other









Test Certificates



Special Test Certificate Type Test
Certificates/Test
Report

Shipping Approval







GL







other

Confirmation

other

Environmental Confirmations

Further information:

Information- and Downloadcenter (Catalogs, Brochures,...)

http://www.siemens.com/industrial-controls/catalogs

Industry Mall (Online ordering system)

http://www.siemens.com/industrial-controls/mall

Cax online generator:

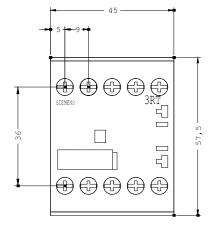
http://www.siemens.com/cax

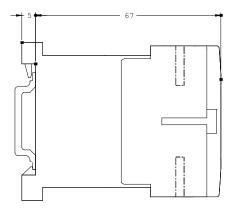
Service&Support (Manuals, Certificates, Characteristics, FAQs,...)

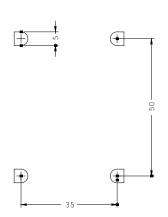
http://support.automation.siemens.com/WW/view/en/3RT1025-1BB40/all

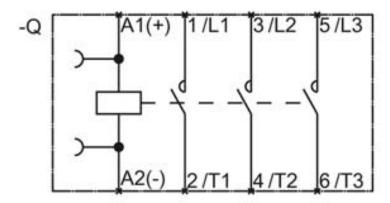
$Image\ database\ (product\ images,\ 2D\ dimension\ drawings,\ 3D\ models,\ device\ circuit\ diagrams,\ ...)$

 $\underline{\text{http://www.automation.siemens.com/bilddb/cax_en.aspx?mlfb=3RT1025-1BB40}$









last change: Aug 12, 2013