SIEMENS

Product data sheet

3RV1021-1FA10



CIRCUIT-BREAKER SIZE S0, FOR MOTOR PROTECTION, CLASS 10, A-REL. 3.5...5A, N-REL. 65A, SCREW TERMINAL, STANDARD SWITCHING CAPACITY

General technical data:		
Product brand name		SIRIUS
Product designation		circuit breaker
Size of the circuit-breaker		SO
Trip class		CLASS 10
Degree of pollution		3
Altitude of installation site / at a height over sea level / maximum	m	2,000
Protection class IP / frontal/front side		IP20
Ambient temperature		
during storage	°C	-50 80
 during the operating phase 	°C	-20 70
during transport	°C	8050
Resistance against shock		25g / 11 ms
Insulation voltage / rated value	V	690
Impulse voltage resistance / rated value	kV	6
Real loss power / total / typical	W	6
Item designation		
 according to DIN 40719 extendable after IEC 204-2 / according to IEC 750 		Q
according to DIN EN 61346-2		Q

Mechanical switching cycle as operating period / of the main contacts / typical	100,000
Type of the driving mechanism / Motor drive	No
design of the operating mechanism	selector switch
Product function	
Overload protection	Yes
Phase disturbance recognition	Yes
Product component	
auxiliary switch	No
Undervoltage release mechanism	No
• trip indicator	No
Product extension / optional / Motor drive	No

Main circuit:		
Number of poles / for main current circuit		3
Type of voltage		AC/DC
Operating voltage / at 3 AC / rated value / maximum	V	690
Operating current / at AC-3 / at 400 V / rated value	А	5
Service power / at AC-3		
• at 400 V / rated value	kW	1.5
Switching frequency / at AC-3 / according to IEC 60947-6-2 / maximum	1/h	15
Arrangement of electrical connectors / for main current circuit	_	front side
Adjustable response current		
 of the non-delayed short-circuit release 	А	65 65
Adjustable response current		
 of the current-dependent overload release 	А	3.5 5
Continuous current / rated value	А	5
Product extension / auxiliary switch		Yes

Auxiliary circuit:	
Number of NC contacts / for auxiliary contacts / instantaneous switching	0
Number of NO contacts / for auxiliary contacts / instantaneous switching	0
Number of change-over switches / for auxiliary contact	0

Inputs/ Outputs:		
Number of digital inputs		0
Short-circuit:		
Breaking capacity limit short-circuit current (Icu)		
• at 400 V / rated value	kA	100

• at 500 V / rated value	kA	100
• at 690 V / rated value	kA	6
Design of the overcurrent release and short-circuit release		thermomagnetic
Installation/mounting/dimensions:		
built in orientation		any
Type of fixing/fixation		screw and snap-on mounting onto 35 mm standard mounting rail according to DIN EN 50022
Width	mm	45
Height	mm	97
Depth	mm	96
distance, to be maintained, to the ranks assembly	-	
backwards	mm	0
• sidewards	mm	0
Product function / removable terminal for auxiliary and control circuit		No
Connections:		
Design of the electrical connection		
for main current circuit		screw-type terminals
Type of the connectable conductor cross-section		
for main contacts		
• unifilar		2x (1 2.5 mm2), 2x (2.5 6 mm2)
stranded wire		2x (1 2,5 mm2), 2x (2,5 6 mm2)
stranded wire		
 with conductor end processing 		2x (1 2.5 mm2), 2x (2.5 6 mm2)
at AWG-conductors / for main contacts	_	2x (14 10)
Conductor cross section that can be connected / for main contacts		
• unifilar	mm²	1 6
stranded wire	mm²	1 6
stranded wire		
with conductor end processing	mm²	1 6
AWG number / as coded connectable conductor cross-section		
for main contacts		14 10
Safety:		
Protection against electrical shock		finger-safe
Further information:		

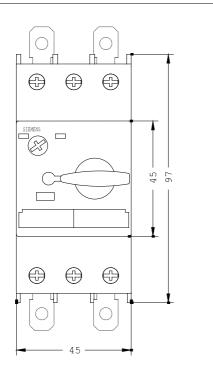
Information- and Downloadcenter (Catalogs, Brochures,...) http://www.siemens.com/industrial-controls/catalogs

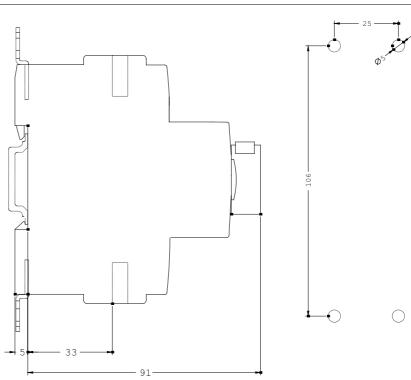
Global Industry Mall (Online ordering system)

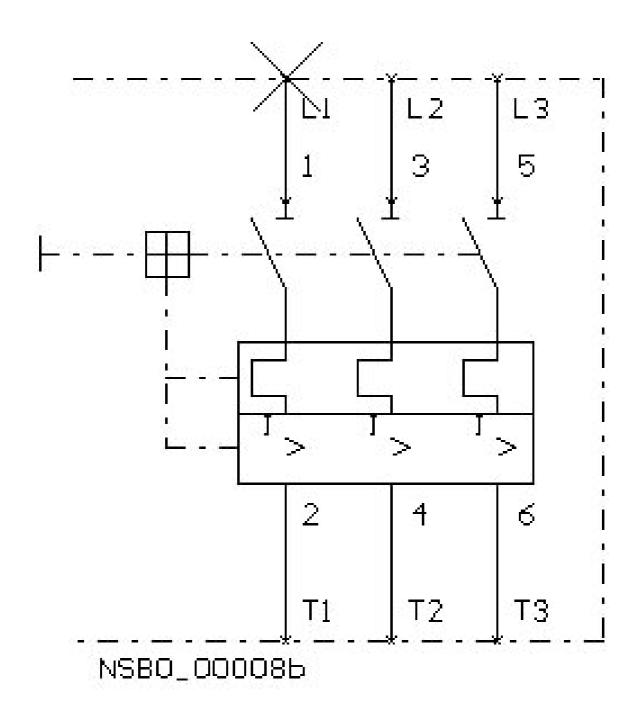
http://www.siemens.com/industrial-controls/mall

Service&Support (Manuals, Certificates, Characteristics, FAQs,...) http://support.automation.siemens.com/WW/view/en/3RV1021-1FA10/all

Image database (product images, 2D dimension drawings, 3D models, device circuit diagrams, ...) http://www.automation.siemens.com/bilddb/cax_en.aspx?mlfb=3RV1021-1FA10







last change:

Jun 14, 2010