SIEMENS

Product data sheet

3RV1021-1HA10



CIRCUIT-BREAKER SIZE S0, FOR MOTOR PROTECTION, CLASS 10, A-REL. 5.5...8A, N-REL. 104A, SCREW TERMINAL, STANDARD SWITCHING CAPACITY

General technical data:		
Product brand name		SIRIUS
Product designation		circuit breaker
Size of the circuit-breaker		SO
Trip class		CLASS 10
Degree of pollution		3
Altitude of installation site / at a height over sea level / maximum	m	2,000
Protection class IP / frontal/front side		IP20
Ambient temperature		
during storage	°C	-50 80
 during the operating phase 	°C	-20 70
during transport	°C	8050
Resistance against shock		25g / 11 ms
Insulation voltage / rated value	V	690
Impulse voltage resistance / rated value	kV	6
Real loss power / total / typical	W	7
Item designation		
 according to DIN 40719 extendable after IEC 204-2 / according to IEC 750 		Q
according to DIN EN 61346-2		Q

Mechanical switching cycle as operating period / of the main contacts / typical	100,000
Type of the driving mechanism / Motor drive	No
design of the operating mechanism	selector switch
Product function	
Overload protection	Yes
Phase disturbance recognition	Yes
Product component	
auxiliary switch	No
Undervoltage release mechanism	No
• trip indicator	No
Product extension / optional / Motor drive	No

Main circuit:		
Number of poles / for main current circuit		3
Type of voltage		AC/DC
Operating voltage / at 3 AC / rated value / maximum	V	690
Operating current / at AC-3 / at 400 V / rated value	А	8
Service power / at AC-3		
• at 400 V / rated value	kW	3
Switching frequency / at AC-3 / according to IEC 60947-6-2 / maximum	1/h	15
Arrangement of electrical connectors / for main current circuit		front side
Adjustable response current		
 of the non-delayed short-circuit release 	А	104 104
Adjustable response current		
• of the current-dependent overload release	А	5.5 8
Continuous current / rated value	А	8
Product extension / auxiliary switch		Yes

Auxiliary circuit:			
Number of NC contacts / for auxiliary contacts / instantaneous switching	0		
Number of NO contacts / for auxiliary contacts / instantaneous switching	0		
Number of change-over switches / for auxiliary contact	0		

Inputs/ Outputs:			
Number of digital inputs		0	
Short-circuit:			
Breaking capacity limit short-circuit current (lcu)			
• at 400 V / rated value	kA	100	

• at 500 V / rated value	kA	42
• at 690 V / rated value	kA	6
Design of the overcurrent release and short-circuit release		thermomagnetic
Installation/mounting/dimensions:		
built in orientation		any
Type of fixing/fixation		screw and snap-on mounting onto 35 mm standard mounting rail according to DIN EN 50022
Width	mm	45
Height	mm	97
Depth	mm	96
distance, to be maintained, to the ranks assembly		
backwards	mm	0
• sidewards	mm	0
Product function / removable terminal for auxiliary and control circuit		No
Connections:		
Design of the electrical connection		
for main current circuit		screw-type terminals
Type of the connectable conductor cross-section		
• for main contacts		
• unifilar		2x (1 2.5 mm2), 2x (2.5 6 mm2)
stranded wire		2x (1 2,5 mm2), 2x (2,5 6 mm2)
stranded wire		
with conductor end processing		2x (1 2.5 mm2), 2x (2.5 6 mm2)
at AWG-conductors / for main contacts		2x (14 10)
Conductor cross section that can be connected / for main contacts		
• unifilar	mm²	1 6
stranded wire	mm²	1 6
stranded wire		
with conductor end processing	mm²	1 6
AWG number / as coded connectable conductor cross-section		
for main contacts		14 10
Safety:		
Protection against electrical shock		finger-safe
Further information:		

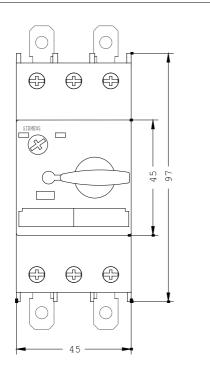
Information- and Downloadcenter (Catalogs, Brochures,...) http://www.siemens.com/industrial-controls/catalogs

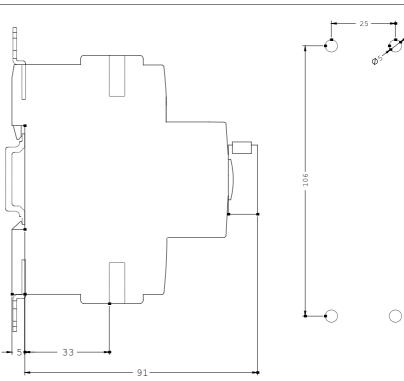
Global Industry Mall (Online ordering system)

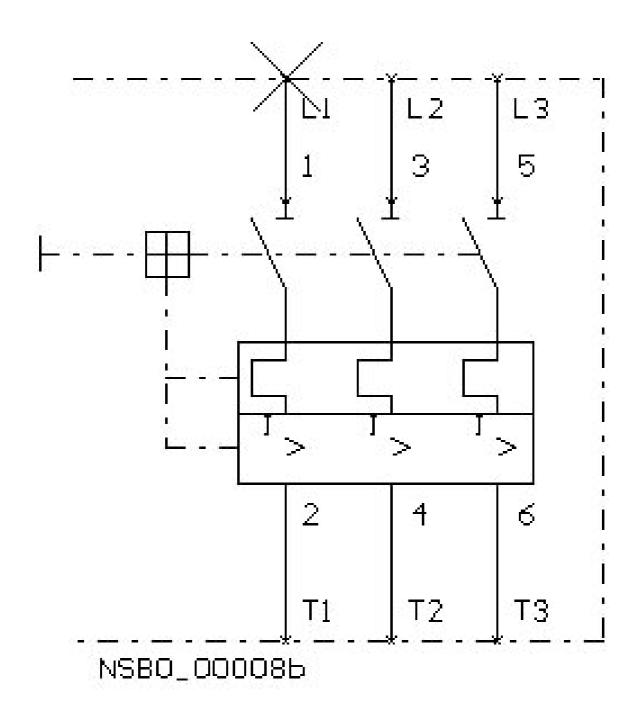
http://www.siemens.com/industrial-controls/mall

Service&Support (Manuals, Certificates, Characteristics, FAQs,...) http://support.automation.siemens.com/WW/view/en/3RV1021-1HA10/all

Image database (product images, 2D dimension drawings, 3D models, device circuit diagrams, ...) http://www.automation.siemens.com/bilddb/cax_en.aspx?mlfb=3RV1021-1HA10







last change:

Jun 14, 2010