SIEMENS

Data sheet

3RV2411-1AA10




Circuit breaker size S00 for transformer protection A-release 1.1...1.6 A N-release 33 A screw terminal Standard switching capacity

4/12 6/13	
product brand name	SIRIUS
product designation	Circuit breaker
design of the product	For transformer protection
product type designation	3RV2
General technical data	
size of the circuit-breaker	S00
size of contactor can be combined company-specific	S00, S0
product extension auxiliary switch	Yes
power loss [W] for rated value of the current	
 at AC in hot operating state 	7.25 W
 at AC in hot operating state per pole 	2.4 W
insulation voltage with degree of pollution 3 at AC rated value	690 V
surge voltage resistance rated value	6 kV
shock resistance according to IEC 60068-2-27	25g / 11 ms
mechanical service life (operating cycles)	
 of the main contacts typical 	100 000
 of auxiliary contacts typical 	100 000
electrical endurance (operating cycles) typical	100 000
reference code according to IEC 81346-2	Q
Substance Prohibitance (Date)	10/01/2009
Ambient conditions	
installation altitude at height above sea level maximum	2 000 m
ambient temperature	
during operation	-20 +60 °C
during storage	-50 +80 °C
during transport	-50 +80 °C
relative humidity during operation	10 95 %
Main circuit	
number of poles for main current circuit	3
adjustable current response value current of the current- dependent overload release	1.1 1.6 A
operating voltage	
 rated value 	20 690 V
 at AC-3 rated value maximum 	690 V
 at AC-3e rated value maximum 	690 V
operating frequency rated value	50 60 Hz
operational current rated value	1.6 A
operational current	
• at AC-3 at 400 V rated value	1.6 A
• at AC-3e at 400 V rated value	1.6 A

operating power	
• at AC-3	
— at 230 V rated value	0.3 kW
— at 400 V rated value	0.6 kW
— at 500 V rated value	0.8 kW
— at 690 V rated value	1.1 kW
• at AC-3e	
— at 230 V rated value	0.3 kW
— at 400 V rated value	0.6 kW
— at 500 V rated value	0.8 kW
— at 690 V rated value	1.1 kW
operating frequency	
• at AC-3 maximum	15 1/h
• at AC-3e maximum	15 1/h
Auxiliary circuit	
number of NC contacts for auxiliary contacts	0
number of NO contacts for auxiliary contacts	0
number of CO contacts for auxiliary contacts	0
Protective and monitoring functions	·
product function	No
 ground fault detection phase failure detection 	No Yes
· · · · · · · · · · · · · · · · · · ·	
trip class	CLASS 10
design of the overload release	thermal
maximum short-circuit current breaking capacity (Icu)	
at AC at 240 V rated value	100 kA
• at AC at 400 V rated value	100 kA
 at AC at 500 V rated value 	100 kA
at AC at 690 V rated value	100 kA
operating short-circuit current breaking capacity (Ics) at AC	
 at 240 V rated value 	100 kA
 at 400 V rated value 	100 kA
● at 500 V rated value	100 kA
● at 690 V rated value	100 kA
response value current of instantaneous short-circuit trip unit	33 A
UL/CSA ratings	
full-load current (FLA) for 3-phase AC motor	
• at 480 V rated value	1.6 A
• at 600 V rated value	1.6 A
yielded mechanical performance [hp]	
 for single-phase AC motor 	
— at 230 V rated value	0.1 hp
• for 3-phase AC motor	
— at 460/480 V rated value	1 hp
— at 575/600 V rated value	0.8 hp
Short-circuit protection	
product function short circuit protection	Yes
design of the short-circuit trip	magnetic
design of the fuse link for IT network for short-circuit protection of the main circuit	
• at 500 V	gL/gG 20 A
• at 690 V	gL/gG 16 A
Installation/ mounting/ dimensions	
mounting position	any
fastening method	screw and snap-on mounting onto 35 mm DIN rail according to DIN EN 60715
height	97 mm
width	45 mm
depth	97 mm
required spacing	
with side-by-side mounting at the side	0 mm
	U THIT
 for grounded parts at 400 V 	

General Product Approval		Declaration of Co
		Declaration of O
ertificates/ approvals		
display version for switching status	Handle	
touch protection on the front according to IEC 60529	finger-safe, for vertical contact from the front	
protection class IP on the front according to IEC 60529	IP20	
T1 value for proof test interval or service life according to IEC 61508	10 a	
 with low demand rate according to SN 31920 	50 FIT	
failure rate [FIT]		
 with high demand rate according to SN 31920 	50 %	
 with low demand rate according to SN 31920 	50 %	
proportion of dangerous failures		
 with high demand rate according to SN 31920 	5 000	
B10 value		
afety related data		
for main contacts	M3	
design of the thread of the connection screw		
size of the screwdriver tip	Pozidriv size 2	
design of screwdriver shaft	Diameter 5 to 6 mm	
 for main contacts with screw-type terminals 	0.8 1.2 N·m	
tightening torque		
 for AWG cables for main contacts 	2x (18 14), 2x 12	
 finely stranded with core end processing 	2x (0.5 1.5 mm²), 2x (0.75 2.5 mm²)	
— solid or stranded	2x (0,75 2,5 mm²), 2x 4 mm²	
for main contacts		
type of connectable conductor cross-sections		
circuit		
arrangement of electrical connectors for main current	Top and bottom	
for main current circuit	screw-type terminals	
type of electrical connection		
— at the side — forwards	0 mm	
— backwards — at the side	0 mm 30 mm	
— upwards — backwards	0 mm	
— upwards	50 mm	
downwards	50 mm	
• for live parts at 690 V		
— forwards	0 mm	
— at the side	30 mm	
— upwards — backwards	0 mm	
— upwards	50 mm	
 Ior grounded parts at 690 V — downwards 	50 mm	
• for grounded parts at 690 V		
— at the side	9 mm	
— upwards	30 mm	
 for live parts at 500 v downwards 	30 mm	
• for live parts at 500 V	5 1111	
— at the side	9 mm	
— upwards	30 mm	
— downwards	30 mm	
 for grounded parts at 500 V 	5 1111	
— at the side	9 mm	
— upwards	30 mm	
- downwards	30 mm	
• for live parts at 400 V	5 1111	
— upwards — at the side	9 mm	
upworde	30 mm	



Vibration and Shock

Furt	her iı	nform	natio	n

Siemens has decided to exit the Russian market (see here).

https://press.siemens.com/global/en/pressrelease/siemens-wind-down-russian-business

Siemens is working on the renewal of the current EAC certificates.

Please contact your local Siemens office on the status of validity of the EAC certification if you intend to import or offer to supply these products to an EAC relevant market (other than the sanctioned EAEU member states Russia or Belarus).

Information on the packaging

https://support.industry.siemens.com/cs/ww/en/view/109813875

Information- and Downloadcenter (Catalogs, Brochures,...)

https://www.siemens.com/ic10

Industry Mall (Online ordering system)

https://mall.industry.siemens.com/mall/en/en/Catalog/product?mlfb=3RV2411-1AA10

Cax online generator

http://support.automation.siemens.com/WW/CAXorder/default.aspx?lang=en&mlfb=3RV2411-1AA10

Service&Support (Manuals, Certificates, Characteristics, FAQs,...)

https://support.industry.siemens.com/cs/ww/en/ps/3RV2411-1AA10

Image database (product images, 2D dimension drawings, 3D models, device circuit diagrams, EPLAN macros, ...)

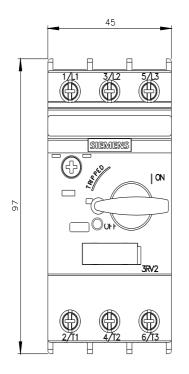
http://www.automation.siemens.com/bilddb/cax_de.aspx?mlfb=3RV2411-1AA10&lang=en

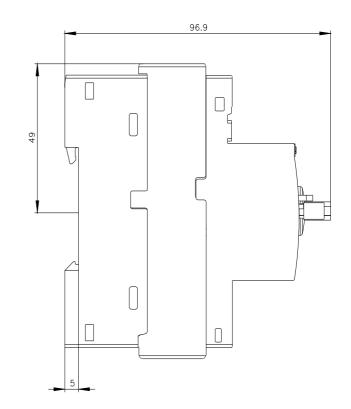
Characteristic: Tripping characteristics, I²t, Let-through current

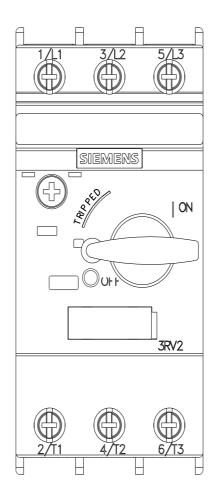
https://support.industry.siemens.com/cs/ww/en/ps/3RV2411-1AA10/char

Further characteristics (e.g. electrical endurance, switching frequency)

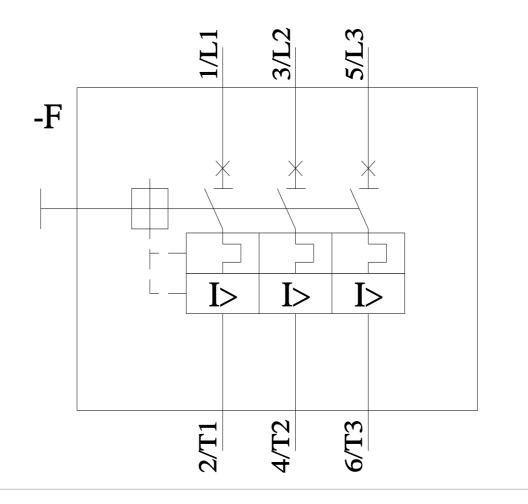
http://www.automation.siemens.com/bilddb/index.aspx?view=Search&mlfb=3RV2411-1AA10&objecttype=14&gridview=view1







7/25/2023



last modified:

11/21/2022 🖸