## **SIEMENS**

product brand name product category

Data sheet 3RW5236-2AC04

SIRIUS

Hybrid switching devices



SIRIUS soft starter 200-480 V 171 A, 24 V AC/DC spring-type terminals Analog output

product category	Trybrid Switching devices		
product designation	Soft starter		
product type designation	3RW52		
manufacturer's article number			
<ul> <li>of standard HMI module usable</li> </ul>	3RW5980-0HS00		
<ul> <li>of high feature HMI module usable</li> </ul>	3RW5980-0HF00		
<ul> <li>of communication module PROFINET standard usable</li> </ul>	3RW5980-0CS00		
<ul> <li>of communication module PROFIBUS usable</li> </ul>	3RW5980-0CP00		
<ul> <li>of communication module Modbus TCP usable</li> </ul>	3RW5980-0CT00		
<ul> <li>of communication module Modbus RTU usable</li> </ul>	3RW5980-0CR00		
<ul> <li>of communication module Ethernet/IP</li> </ul>	3RW5980-0CE00		
<ul> <li>of circuit breaker usable at 400 V</li> </ul>	3VA2325-7MN32-0AA0; Type of coordination 1, Iq = 30 kA, CLASS 10		
<ul> <li>of circuit breaker usable at 500 V</li> </ul>	3VA2325-7MN32-0AA0; Type of coordination 1, Iq = 10 kA, CLASS 10		
<ul> <li>of circuit breaker usable at 400 V at inside-delta circuit</li> </ul>	3VA2440-7MN32-0AA0; Type of coordination 1, Iq = 30 kA, CLASS 10		
• of circuit breaker usable at 500 V at inside-delta circuit	3VA2440-7MN32-0AA0; Type of coordination 1, Iq = 10 kA, CLASS 10		
<ul> <li>of the gG fuse usable up to 690 V</li> </ul>	3NA3365-6; Type of coordination 1, Iq = 65 kA		
• of the gG fuse usable at inside-delta circuit up to 500 V	3NA3365-6; Type of coordination 1, Iq = 65 kA		
<ul> <li>of full range R fuse link for semiconductor protection usable up to 690 V</li> </ul>	3NE1230-0; Type of coordination 2, Iq = 65 kA		
<ul> <li>of back-up R fuse link for semiconductor protection usable up to 690 V</li> </ul>	3NE3335; Type of coordination 2, Iq = 65 kA		
Seneral technical data			
starting voltage [%]	30 100 %		
stopping voltage [%]	50 %; non-adjustable		
start-up ramp time of soft starter	0 20 s		
current limiting value [%] adjustable	130 700 %		
certificate of suitability			
CE marking	Yes		
<ul> <li>UL approval</li> </ul>	Yes		
CSA approval	Yes		
product component			
HMI-High Feature	No		
• is supported HMI-Standard	Yes		
is supported HMI-High Feature	Yes		
product feature integrated bypass contact system	Yes		
number of controlled phases	3		
trip class	CLASS 10A (default) / 10E / 20E; acc. to IEC 60947-4-2		
buffering time in the event of power failure			
- for main august aireuit	100 ms		
for main current circuit	100 1110		

insulation voltage rated value	600 V
degree of pollution	3, acc. to IEC 60947-4-2
impulse voltage rated value	6 kV
blocking voltage of the thyristor maximum	1 400 V
service factor	1
surge voltage resistance rated value	6 kV
maximum permissible voltage for protective separation	UNV
between main and auxiliary circuit	600 V
shock resistance	15 g / 11 ms, from 12 g / 11 ms with potential contact lifting
vibration resistance	15 mm to 6 Hz; 2g to 500 Hz
utilization category according to IEC 60947-4-2	AC 53a
reference code according to IEC 81346-2	Q
Substance Prohibitance (Date)	02/15/2018
product function	
<ul><li>ramp-up (soft starting)</li></ul>	Yes
• ramp-down (soft stop)	Yes
Soft Torque	Yes
adjustable current limitation	Yes
• pump ramp down	Yes
intrinsic device protection	Yes
motor overload protection	Yes; Electronic motor overload protection
evaluation of thermistor motor protection	No
• inside-delta circuit	Yes
• auto-RESET	Yes
manual RESET	Yes
• remote reset	Yes; By turning off the control supply voltage
<ul> <li>communication function</li> </ul>	Yes
<ul> <li>operating measured value display</li> </ul>	Yes; Only in conjunction with special accessories
• error logbook	Yes; Only in conjunction with special accessories
<ul> <li>via software parameterizable</li> </ul>	No
<ul> <li>via software configurable</li> </ul>	Yes
PROFlenergy	Yes; in connection with the PROFINET Standard communication module
firmware update	Yes
removable terminal for control circuit	Yes
• torque control	No
analog output	Yes; 4 20 mA (default) / 0 10 V (parameterizable with High Feature HMI)
Power Electronics	
operational current  • at 40 °C rated value	171 A
<ul> <li>at 50 °C rated value</li> <li>at 60 °C rated value</li> </ul>	153 A 141 A
operational current at inside-delta circuit	ITIA
at 40 °C rated value	296 A
at 50 °C rated value      at 50 °C rated value	265 A
at 60 °C rated value	244 A
operating voltage	
• rated value	200 480 V
at inside-delta circuit rated value	200 480 V
relative negative tolerance of the operating voltage	-15 %
relative positive tolerance of the operating voltage	10 %
relative negative tolerance of the operating voltage at	-15 %
inside-delta circuit	40.04
relative positive tolerance of the operating voltage at inside-delta circuit	10 %
operating power for 3-phase motors	
• at 230 V at 40 °C rated value	45 kW
• at 230 V at inside-delta circuit at 40 °C rated value	90 kW
• at 400 V at 40 °C rated value	90 kW
at 400 V at inside-delta circuit at 40 °C rated value	160 kW
Operating frequency 1 rated value	50 Hz
Operating frequency 2 rated value	60 Hz

10.%
10 %
04.4
81 A
87 A
93 A
99 A
105 A
111 A
117 A
123 A
129 A
135 A
141 A
147 A
153 A
159 A
165 A
171 A
81 A
140 A
151 A
161 A
171 A
182 A
192 A
203 A 213 A
213 A 223 A
234 A
244 A
255 A
255 A 265 A
275 A
286 A
296 A
140 A
15 %; Relative to smallest settable le
63 W
58 W
54 W
2 405 W
2 037 W
1 826 W
I OLO VV

control supply voltage at AC	
• at 50 Hz rated value	24 V
at 60 Hz rated value	24 V
relative negative tolerance of the control supply voltage at AC at 50 Hz	-20 %
relative positive tolerance of the control supply voltage at AC at 50 Hz	20 %
relative negative tolerance of the control supply voltage at AC at 60 Hz	-20 %
relative positive tolerance of the control supply voltage at AC at 60 Hz	20 %
control supply voltage frequency	50 60 Hz
relative negative tolerance of the control supply voltage frequency	-10 %
relative positive tolerance of the control supply voltage frequency	10 %
control supply voltage	
at DC rated value	24 V
relative negative tolerance of the control supply voltage at DC	-20 %
relative positive tolerance of the control supply voltage at DC	20 %
control supply current in standby mode rated value	160 mA
holding current in bypass operation rated value	380 mA
inrush current by closing the bypass contacts maximum	7.6 A
inrush current peak at application of control supply voltage maximum	3.3 A
duration of inrush current peak at application of control supply voltage	12.1 ms
design of the overvoltage protection	Varistor
design of short-circuit protection for control circuit	4 A gG fuse (Icu=1 kA), 6 A quick-acting fuse (Icu=1 kA), C1 miniature circuit breaker (Icu= 600 A), C6 miniature circuit breaker (Icu= 300 A); Is not part of scope of supply
Inputs/ Outputs	
number of digital inputs	1
number of digital outputs	3
not parameterizable	2
digital output version	2 normally-open contacts (NO) / 1 changeover contact (CO)
number of analog outputs	1
switching capacity current of the relay outputs	
• at AC-15 at 250 V rated value	3 A
• at DC-13 at 24 V rated value	1 A
Installation/ mounting/ dimensions	
mounting position	with vertical mounting surface +/-90° rotatable, with vertical mounting surface +/- 22.5° tiltable to the front and back
fastening method	screw fixing
height	306 mm
width	185 mm
depth	203 mm
required spacing with side-by-side mounting	
<ul><li>forwards</li></ul>	10 mm
• backwards	0 mm
<ul><li>upwards</li></ul>	
•	100 mm
• downwards	100 mm 75 mm
downwards     at the side	
downwards     at the side  weight without packaging	75 mm
<ul><li>downwards</li><li>at the side</li></ul>	75 mm 5 mm
downwards     at the side  weight without packaging	75 mm 5 mm
downwards     at the side  weight without packaging  Connections/ Terminals	75 mm 5 mm
downwards     at the side  weight without packaging  Connections/ Terminals  type of electrical connection	75 mm 5 mm 7.15 kg
o downwards     o at the side     weight without packaging     Connections/ Terminals     type of electrical connection     o for main current circuit	75 mm 5 mm 7.15 kg busbar connection
o downwards     o at the side  weight without packaging  Connections/ Terminals  type of electrical connection     o for main current circuit     o for control circuit	75 mm 5 mm 7.15 kg busbar connection spring-loaded terminals
downwards     at the side  weight without packaging  Connections/ Terminals  type of electrical connection     for main current circuit     for control circuit  width of connection bar maximum	75 mm 5 mm 7.15 kg busbar connection spring-loaded terminals

<ul> <li>at 220/230 V at inside-delta circuit at 50 °C rated value</li> </ul>	100 hp	
• at 460/480 V at inside-delta circuit at 50 °C rated value	200 hp	
contact rating of auxiliary contacts according to UL	R300-B300	
Safety related data		
protection class IP on the front according to IEC 60529	IP00; IP20 with cover	
touch protection on the front according to IEC 60529	finger-safe, for vertical contact from the front with cover	
electromagnetic compatibility	in accordance with IEC 60947-4-2	
Certificates/ approvals		
General Product Approval		EMC





Confirmation







**Declaration of Conformity** 

**Test Certificates** 

Marine / Shipping





Type Test Certificates/Test Report







Marine / Shipping

other



Confirmation

## **Further information**

Siemens has decided to exit the Russian market (see here).

https://press.siemens.com/global/en/pressrelease/siemens-wind-down-russian-busines

Siemens is working on the renewal of the current EAC certificates.

Please contact your local Siemens office on the status of validity of the EAC certification if you intend to import or offer to supply these products to an EAC relevant market (other than the sanctioned EAEU member states Russia or Belarus).

Information on the packaging

https://support.industry.siemens.com/cs/ww/en/view/109813875

Information- and Downloadcenter (Catalogs, Brochures,...)

https://www.siemens.com/ic10

Industry Mall (Online ordering system)

https://mall.industry.siemens.com/mall/en/en/Catalog/product?mlfb=3RW5236-2AC04

Cax online generator

http://support.automation.siemens.com/WW/CAXorder/default.aspx?lang=en&mlfb=3RW5236-2AC04

Service&Support (Manuals, Certificates, Characteristics, FAQs,...)

https://support.industry.siemens.com/cs/ww/en/ps/3RW5236-2AC04

Image database (product images, 2D dimension drawings, 3D models, device circuit diagrams, EPLAN macros, ...)

http://www.automation.siemens.com/bilddb/cax\_de.aspx?mlfb=3RW5236-2AC04&lang=en

Characteristic: Tripping characteristics,  $I^2t$ , Let-through current

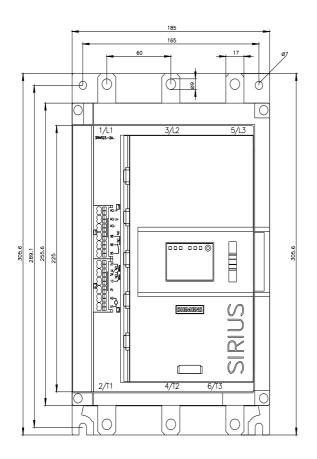
https://support.industry.siemens.com/cs/ww/en/ps/3RW5236-2AC04/char

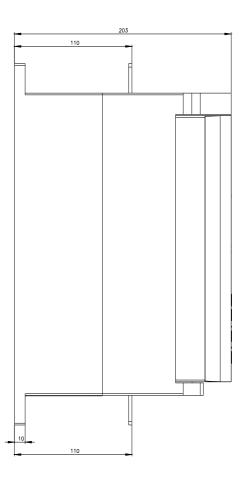
Characteristic: Installation altitude

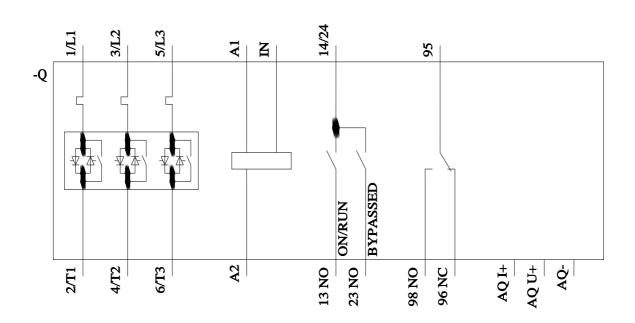
 $\underline{\text{http://www.automation.siemens.com/bilddb/index.aspx?view=Search\&mlfb=3RW5236-2AC04\&objecttype=14\&gridview=view1}$ 

Simulation Tool for Soft Starters (STS)

https://support.industry.siemens.com/cs/ww/en/view/101494917







last modified: 8/24/2023 🖸

