# SIEMENS

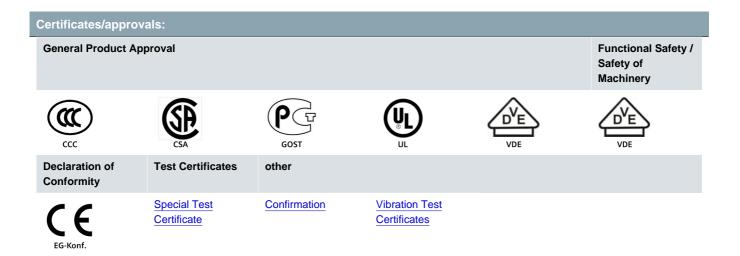
# **Product data sheet**



SIRIUS POSITION SWITCH; PLASTIC HOUSING ACC. TO EN50047, 31MM DEVICE CONNECTION 1X (M20X1.5); 1NO/2NC SNAP-ACTION CONTACTS TEFLON PLUNGER

Manufacturer article number			
• of the basic unit included in the scope of supply		3SE5232-0LC05	
General technical details:			
product designation		standard position switch	
Explosion protection category for dust		none	
Insulation voltage			
rated value	V	400	
Degree of pollution		class 3	
Thermal current	А	6	
Operating current			
• at AC-15			
• at 24 V / rated value	А	6	
• at 125 V / rated value	А	6	
• at 230 V / rated value	А	1.5	
• at DC-13			
• at 24 V / rated value	А	3	
• at 125 V / rated value	А	0.55	
• at 230 V / rated value	А	0.27	
Continuous current			
of the slow DIAZED fuse link	А	6	

of the quick DIAZED fuse link	А	10
of the C characteristic circuit breaker	А	1
Mechanical operating cycles as operating time		
• typical		15,000,000
Electrical operating cycles as operating time		
<ul> <li>with contactor 3RH11, 3RT1016, 3RT1017, 3RT1024, 3RT1025, 3RT1026 / typical</li> </ul>		10,000,000
• at AC-15 / at 230 V / typical		100,000
Electrical operating cycles in one hour		
• with contactor 3RH11, 3RT1016, 3RT1017, 3RT1024, 3RT1025, 3RT1026		6,000
Repeat accuracy	mm	0.05
Design of the contact element		snap-action contacts
Number of NC contacts		
for auxiliary contacts		2
Design of the switching function		positive opening
Number of NO contacts		
for auxiliary contacts		1
Resistance against vibration		0.35 mm / 5g
Resistance against shock		30g / 11 ms
Ambient temperature		
during operating	°C	-25 +85
during storage	°C	-40 +90
Product specification		
• for dimensions		EN 50047
Width of the sensor	mm	31
Material		
• of the enclosure		plastic
Material / of the housing / of the switch head		plastic
Design of the operating mechanism		teflon plunger
Actuating speed	mm/s / m/s	0.1 1.5
Minimum actuating force / in activation direction	Ν	20
Protection class IP		IP65
mounting position		any
Cable gland version		1x (M20 x 1.5)
Design of the electrical connection		screw-type terminals
Item designation		
according to DIN 40719 extendable after IEC 204-2		S
according to DIN EN 61346-2		В



## Further information:

# Information- and Downloadcenter (Catalogs, Brochures,...)

http://www.siemens.com/industrial-controls/catalogs

#### Industry Mall (Online ordering system)

http://www.siemens.com/industrial-controls/mall

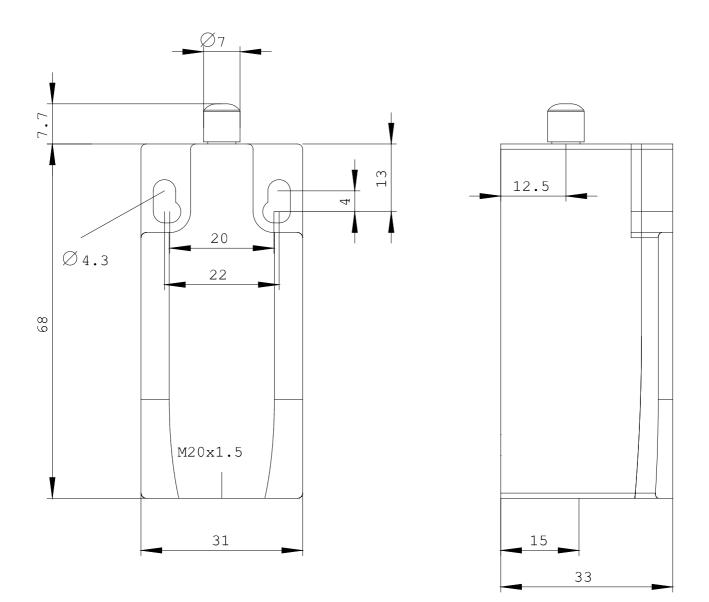
### Cax online generator:

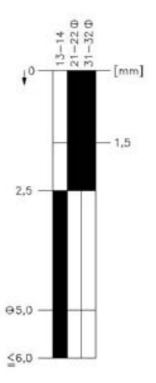
http://www.siemens.com/cax

### Service&Support (Manuals, Certificates, Characteristics, FAQs,...)

http://support.automation.siemens.com/WW/view/en/3SE5232-0LC05/all

Image database (product images, 2D dimension drawings, 3D models, device circuit diagrams, ...) http://www.automation.siemens.com/bilddb/cax\_en.aspx?mlfb=3SE5232-0LC05





last change:

Jul 1, 2013