
SIEMENS

Product data sheet

3VL2716-1DC36-0AD1



CIRCUIT-BREAKER VL 160N STANDARD BREAKING CAPACITY ICU=55KA / 415 V AC 3 POLE, LINE PROTECTION OVERCURRENT RELEASE TM, LI IN=160A, RATED CURRENT IR=125-160A, OVERLOAD II=800-1600A, SHORT CIRCUIT WITH SCREW CONNECTION

Similar to image

General technical data:		
Number of poles		3
Design of the overcurrent release		ТМ
Acceptability for application		system protection
Electrical operating cycles as operating time / typical		10,000
Mechanical operating cycles as operating time / typical		20,000
Active power loss / maximum	W	48
Product component		
auxiliary switch		Yes
Voltage trigger		No
undervoltage release mechanism		No
 undervoltage release with leading contact 	_	No
Product function		
• of the thermal overload release		adjustable
ground-fault protection		No
• for zero conductors / short-circuit and overload protection		No
overload protection		Yes
Operating cycles / maximum	1/s	120
Protection class IP		IP20

Protective function of the overcurrent release		LI
Impulse voltage resistance / rated value	kV	8
Ambient temperature		
during operating		
• minimum	°C	-25
• maximum	°C	70
during storage		
• minimum	°C	-40
• maximum	°C	50
Main circuit:		
Insulation voltage / for AC / rated value	V	800
Operating frequency		
• 1 / rated value	Hz	50
• 2 / rated value	Hz	60
Item designation		

 2 / rated value 	Hz	60
Item designation		
 according to DIN 40719 extendable after IEC 204-2 / according to IEC 750 		Q
according to DIN EN 61346-2		Q
Operating voltage		
for main current circuit		
• at 50 Hz / for AC		
• maximum	V	690
• at 60 Hz / for AC		
• maximum	V	690
• for DC		
• maximum	V	500
Operating current		
• at 40 °C / rated value	А	160
• at 50 °C / rated value	А	160
• at 60 °C / rated value	А	148.8
• at 70 °C / rated value	А	137.6
Continuous current / rated value	А	160
Derating temperature / for the rated value of the continuous current	°C	50

Auxiliary circuit:		
Number of NC contacts / for auxiliary contacts	1	
Number of NO contacts / for auxiliary contacts	2	
Short-circuit:		
Adjustable response current		

 of the current-dependent overload release 		
• initial value	А	128
• final value	А	160
 of the non-delayed short-circuit release 		
• initial value	А	800
• final value	А	1,600
Breaking capacity limit short-circuit current (Icu) / at 415 V / rated value	kA	55

Installation/mounting/dimensions:		
Type of mounting		fixed mounting
Height	mm	174.5
Width	mm	104.5
Depth	mm	106.5
Connections:		

Arrangement of electrical connectors / for main current circuit	front side
Design of the electrical connection / for main current circuit	screw-type terminals

Certificates/approvals:

Further information:

Information- and Downloadcenter (Catalogs, Brochures,...) http://www.siemens.com/lowvoltage/catalogs

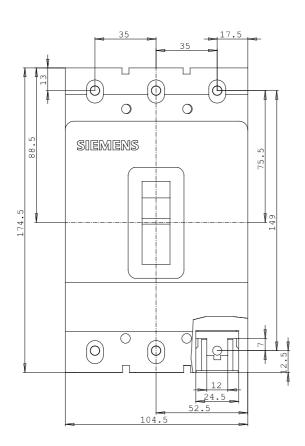
Industry Mall (Online-Bestellsystem)

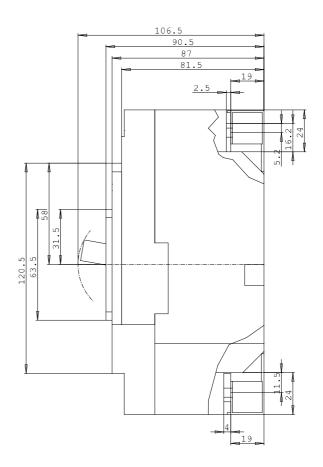
http://www.siemens.com/lowvoltage/mall

Service&Support (Manuals, Certificates, Characteristics, FAQs,...) http://support.automation.siemens.com/WW/view/en/3VL2716-1DC36-0AD1/all

Image database (product images, 2D dimension drawings, 3D models, device circuit diagrams, ...) http://www.automation.siemens.com/bilddb/cax_en.aspx?mlfb=3VL2716-1DC36-0AD1

CAx-Online-Generator http://www.siemens.com/cax





last change:

Apr 9, 2012